Grade 5, Unit 1 Lesson 1: Empathy and Respect



Imagine you're a reporter who is reporting on strong emotions and empathy. You've already had a chance to interview a classmate. Now you're going to interview an adult family member using the same questions. Read the selected lyrics from "Walk, Walk, Walk" and the interview questions out loud to your adult. Record his or her responses for your final report.

You see she's getting angry, you've fe	lt that feeling too	
	ngry:	
What did you do?		
Embarrassed, jealous, scared: strong	emotions through and through	
	assed, jealous, or scared:	
What did you do?		
Empathy's the pathway to recognize So you can dish out some compassion		
Describe a time when you've helped anot	her person or shown empathy:	
How did that make you feel?		
This homework assignment was completed on _		
	(DATE)	(ADULT SIGNATURE)

Grade 5, Unit 1Lesson 2: Listening with Attention



Name:			

Do you ever feel like adults just don't listen to you? Or maybe adults feel like you just don't listen to them? It could be that you are both *listening*—you're just not *listening* with attention!

Today you're going to explain to an adult family member the skills used to listen with attention. Then you're both going to practice! These skills can help you communicate better and get along with others.

Practice Listening with Attention

Tell your adult three things you'd like to do tomorrow. Pay careful attention to the listening-with-attention skills he or she uses while listening to your story. Then check off all the listening-with-attention skills used.



Listening-with-Attention Skills	Yes
Focus on the person's words	
Don't interrupt	
Ask questions to find out more	
Repeat what you heard to show you understand	

How did your adult do? _____

If all the skills were not checked off, try it again!

Now your adult will tell you three things he or she would like to do tomorrow, then check off your listening-with-attention skills.



Listening-with-Attention Skills	Yes
Focus on the person's words	
Don't interrupt	
Ask questions to find out more	
Repeat what you heard to show you understand	

Η	OW	did	you	do?
		ara	,,04	

If all the skills were not checked off, try it again!

This homework assignment was completed on _		
	(DATE)	(ADULT SIGNATURE)

Grade 5, Unit 1 Lesson 3: Being Assertive



It can be scary speaking up or talking to someone you don't know. But with a little practice, it gets easier.

With an adult family member, practice asking for help assertively. Pretend your adult is a store clerk. You need to ask for help finding your favorite cereal. First write down what you plan to say, and practice saying it with your adult. Then go to a real store and practice asking a real store clerk for help finding cereal or any other item you might need. Remember to use your Assertiveness Skills!

The words I would say to assertively ask a store clerk for help finding my favorite cereal:

Now pretend your adult is the store clerk, and ask. Your adult will check off the Assertiveness Skills in the boxes below as you use them.



Assertiveness Skills	Yes
Face the person you're talking to	
Keep your head up and shoulders back	
Use a calm, firm voice	
Use respectful words	

How did you do? If all the skills were not checked off, try it again!

The words I would say to assertively ask a store clerk for help finding

Now go to a real store with your adult. Have your adult observe you while you ask a clerk for help. Remember to use your Assertiveness Skills! Afterward, with your adult, go through the checklist below and check off all the skills you used.



Assertiveness Skills	Yes
Face the person you're talking to	
Keep your head up and shoulders back	
Use a calm, firm voice	
Use respectful words	

How did you do? If all the skills were not checked off, try it again!

This homework assignment was completed on _		
	(DATE)	(ADULT SIGNATURE)

Grade 5, Unit 1 Lesson 4: Predicting Feelings



Name:

You don't have to be a wizard or know magic to predict what people are going to do. You just need to know a few tricks. And the tricks all have to do with thinking about how others might feel.

With an adult family member, read the list of Predicting Tricks below. Then try out your tricks with your adult to predict how each other might feel in the scenarios listed in the chart.



Predicting Tricks

- Think about what you know about the person.
- Think about how the action might affect the person.
- Think about how the person might react.
- Think about how you might react in the same situation.

Student's Predictions	Adult's Predictions
Your adult found a broken plate in the garbage. Your adult might feel:	Without asking, you threw out some toys you thought your student had outgrown. Your student might feel:
Your adult has to work late three nights in a row. Your adult might feel:	Your student worked very hard on a project for school, but still couldn't finish it. Your student might feel:
You cleaned up your room without being asked. Your adult might feel:	Your student came home and his or her favorite dessert was on the table. Your student might feel:

This homework assignment was completed on _		
	(DATE)	(ADULT SIGNATURE)

Grade 5, Unit 1Lesson 5: Taking Others' Perspectives



Name:	
-------	--

What do adults and kids really know about what the other thinks? Let's find out! You and an adult family member are going try understanding each other's perspective.

First, answer the questions on the left side of the page. Try to identify the other person's perspective and the reasons he or she has that perspective. When you're done, fold the page in half so your answers can't be seen. Next, have your adult answer the same questions on the right side of the page. Then open the page and compare your answers to find out how well you understand each other's perspective!

Student's Perspective	Adult's Perspective
How many household chores should I do each week? My perspective is:	How many household chores should my student should do each week? My perspective is:
My reason(s) are:	My reason(s) are:
I think my adult's perspective is:	I think my student's perspective is:
I think my adult's reason(s) are:	I think my student's reason(s) are:
Were you right about each other's perspective?	
What did you learn about the other person's perspective? _	
This homework assignment was completed on	
(DATE)	(ADULT SIGNATURE)

Grade 5, Unit 1Lesson 6: Accepting Differences



Name:

When people are prejudiced, they judge, or form an opinion about, a person before even knowing him or her. It's unfair, hurtful, and disrespectful to form opinions about people without getting to know them.

With the help of an adult family member, you're going to get to know an adult better. Have your adult select an adult friend or relative you don't know very well. Check off all the characteristics you think apply to that person in Column 1. Check off all the characteristics that apply to you in Column 2. Then compare the columns and see if you checked the same things in both. With your adult, think of questions you can ask the friend or relative that might help you get to know him or her better. Then try them out!

Column 1	Column 2
Adult Friend's or Relative's Characteristics	My Characteristics
☐ Tall ☐ Short ☐ Dark hair ☐ Light hair ☐ Friendly ☐ Likes quiet ☐ Likes lots of activity ☐ Funny ☐ Serious ☐ Others:	☐ Tall ☐ Short ☐ Dark hair ☐ Light hair ☐ Friendly ☐ Likes quiet ☐ Likes lots of activity ☐ Funny ☐ Serious ☐ Others:
What questions can you ask your adult friend or relativ	
2.	
3	
This homework assignment was completed on	
(DATE)	(ADULT SIGNATURE)

Grade 5, Unit 1Lesson 7: Disagreeing Respectfully



Disagreeing is okay, as long as you disagree respectfully! When two people disagree respectfully, they are assertive, they really listen to each other, and they try to understand each other's perspective. With an adult family member, read the following disrespectful disagreement script between an adult and a child. Then go back and change each line to make it a respectful disagreement. As you're rewriting the script, remember that when you're being respectful, you're considering how others want to be treated and then treating them that way.

Adult: Guess what I made? Anchovy-artichoke casserole! It's your favorite!
Adult:
Child: What are you talking about? It is not my favorite, it's yours! Who likes anchovies anyway?
Child:
Adult: How do you know you hate it? You've never tried it! You hate everything!
Adult:
Child: You just said it was my favorite! How could it be if I've never tried it? I don't hate everything. Just anchovies!
Child:
Adult: How do you know you hate anchovies if you've never tried them? You always say that about new foods!
Adult:
Child: I just know I won't like them! I won't eat a casserole if it has something in it I don't like!
Child:
Adult: You will too!
Adult:
Child: I will not!
Child:
This homework assignment was completed on
(DATE) (ADULT SIGNATURE)

Grade 5, Unit 1


Home Link

Lesson 8: Responding with Compassion

III.	

What does compassion mean to you? Ask an adult family member to think about this question. Then create a collage together in the space below that expresses what you both think compassion means. You can draw, paint, or write words; or glue photos, pictures from magazines, or shapes from paper. Use the other side of the paper if you need to. Be creative!

Compassion



This homework assignment was completed on		
	(DATE)	(ADULT SIGNATURE)

Grade 5, Unit 2 Lesson 9: Introducing Emotion Management



Name:		

It's time to use your reporting skills again! Today you're reporting on ways to calm down. How are you going to do that? Luckily, there is a great new song out called "Calm Down." Have an adult family member read the selected "Calm Down" lyrics below, then ask your adult what he or she learned and complete your report.

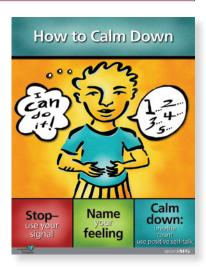
Stop, name your feeling, calm down Stop, name your feeling, calm down

(Stop! Give yourself a signal like stop, chill, hold up, hang on

You send a signal to yourself then stop!

(Okay, now name the feeling. Are you angry? Embarrassed? Worried? Scared? Figure it out and name it.)

Just name that feeling, it's just the thing It slows you down and makes you think And then you start to calm right down By just breathing, using self-talk, or counting



Calming-Down Report

What are some situations in which you need	d to calm down?		
,			
What are some of the strong feelings you no	eed to calm down du	ing these times? _	
What are some things you can do to help yo	ou calm down?		
Do you currently use any of the Calming-D	own Steps mentioned	in this song? Whi	ch ones?
	-		
This homework assignment was completed on			
This nomework assignment was completed on	(DATE)		(ADULT SIGNATURE)

Grade 5, Unit 2 Lesson 10: Calming Down



Name:		
Ivallic.		

You are an emotion doctor. You specialize in calming down strong feelings. Today your patient is an adult family member.

Give your adult the routine calming-down checkup. With your adult, practice each of the Ways to Calm Down on the checklist below.

Reason for visit: Routine calming-down checkup	
y need to calm down:	A situation in which you may i
n, start with the following (practice each step):	When you need to calm down,
hat's your signal?	☐ Stop—use your signal. Wha
ituation above makes you feel:	■ Name your feeling. The situ
	Calm down:
the following with the patient to practice deep, centered breathing. Sit down and close your eyes or look at the floor. Put your hand on Sit just above your belly button. Now focus your attention on your see a breath deep into the lower part of your lungs. You should feel your you do this. Now breathe out through your mouth slowly and with you can feel your hand moving out and in as you breathe.	Repeat as necessary: See your stomach—that's breathing as you take stomach moving as you
ward from ten.	Count. Count backwa
x. What is something positive you can say to yourself in the situation you calm down?	*
lly completed the calming-down checkup.	☐ The patient has successfully
lly completed the calming-down checkup.	☐ The patient has successfully

This homework assignment was completed on

(DATE)

(ADULT SIGNATURE)

Grade 5, Unit 2 Lesson 11: Managing Anxiety



	You Toda First anxid	y you are helping a	tion trainer. You n adult family m ety fitness form b ne Ways to Calm	help keep you ember work below with yo	ur clients' emotions in tip-ton managing anxiety. Our adult. Then practice mand your adult will be in su	inaging
Anxiety Fitness Situations in whi	ch I feel an	,				
Adult:						
The physical sign	s of anxiet	y I experience (chec	k all that apply):			
Student's	Adult's	Sign	Student's	Adult's	Sign	
		Stomach hurts			Mind races	
		Head hurts			Can't focus	
		Feel warm			Muscles feel tense	
		Feel cold			Sweat	1
		Shaky			Think negative thoughts	-
33771 . 1 1	. (11	1 2 6 1:				1
What do you do	to feel bette	er when you're feeli	ng anxious?			
Student:						
Student.						
Adult:						
_	•	Calm Down to use a re to practice togeth		ped and name	ed your feeling when you're	e feeling
Breathe. Practice	e deep, cent	ered breathing as d	one in class.			
Count. Count ba	ickward fro	om ten (or by twos	or threes—or how	wever you'd l	ike).	
Use positive sel	f-talk. Wh	at is something pos	itive you can say	to yourself w	hen you're feeling anxious	5?
This homework ass	ignment was	completed on				
_ mo mome work ass	-0		(DATE)		(ADULT SIGNATURE)	

Grade 5, Unit 2Lesson 12: Managing Frustration



Name:		

Your muscles are tense. You're starting to feel queasy. You want to scream! What's going on? Are you sick? No! You're just feeling frustrated. When you're doing something difficult, or trying to master something new, it's common to feel frustrated.

With an adult family member, answer the questions about frustration below. Thinking about the situations in which you feel frustration, then coming up with ways to calm down when you do, will help you handle frustration before it handles you!

Student: I feel frustr	ated when:		
Adult: I feel frustrate	ed when:		

When I feel frustrated I calm down by (check all that apply):



Student	Adult	How to Calm Down
		Using deep, centered breathing
		Counting
		Using positive self-talk
		Walking away
		Taking a break
		Other:

Student: The next time I feel frustrated in the situation I named above, I can say to myself (positive self-talk statement):



Adult: The next time I feel frustrated in the situation I named above, I can say to myself (positive self-talk statement):

This homework assignment was completed on		
	(DATE)	(ADULT SIGNATURE)

Grade 5, Unit 2 **Lesson 13: Resisting Revenge**



Name:			
ivaille.			

"I can't believe you did that! I'm so angry, I'm going to ruin yours now too!"

Does any of this sound familiar? It could be happening in your very own home: Someone wants to get revenge! It's natural to feel the urge for revenge when you think someone has done something mean, disrespectful, or wrong to you. But it's important to learn to resist this urge, because revenge will often make the problem worse.

With an adult family member, talk and write about times when you might feel the urge to get revenge and what you can do to resist.
For the Student to Answer When my sibling (or young relative or neighborhood friend) does, it makes me feel
When the above happens, I sometimes feel like getting revenge. But if I do, it can make the problem
To resist the urge to get revenge, I do (or will do) the following (check all that apply):
☐ Count ☐ Ignore him or her ☐ Deep, centered breathing ☐ Forgive him or her ☐ Walk away
Use positive self-talk (write example here):
Other:
For Your Adult to Answer I can help you resist the urge for revenge by helping you do the following (check all that apply): Count Walk away Use positive self-talk Forgive him or her Deep, centered breathing
Other:
Now help your student practice the items you checked above.
This homework assignment was completed on(DATE) (ADULT SIGNATURE)

Grade 5, Unit 2 Lesson 14: Handling Put-Downs



Name:			

How do you feel when someone puts you down? Sometimes when people say mean, disrespectful, or hurtful things to you they can make you feel sad, unimportant, small, bad, and even angry. It can be difficult to handle put-downs when you're feeling any of these strong emotions. With an adult family member, practice handling put-downs using the Ways to Calm Down.

ways to Calli Down.
The shoes Your cousin just gave you a pair of shoes. You really like them, even if they're a little too big. Someone makes an insulting comment about them.
Practice all of the following Ways to Calm Down with your adult: ☐ Deep, centered breathing ☐ Count in your head ☐ Use positive self-talk
I would say to myself:
Think of an assertive statement to say in response to the put-down, then practice saying it to your adult.
When you can't get someone to stop putting you down, you need to ask an adult for help. Practice asking your adult for help with the situation in the shoes scenario.
Your own scenario
Practice all of the following Ways to Calm Down with your adult: ☐ Deep, centered breathing ☐ Count in your head ☐ Use positive self-talk
I would say to myself:
Think of an assertive statement to say in response to your scenario, then practice saying it to your adult:
Any time you can't get someone to stop putting you down, you need to ask an adult for help. Practice asking your adult for help in this situation.
This homework assignment was completed on(DATE) (ADULT SIGNATURE)

Grade 5, Unit 2Lesson 15: Avoiding Assumptions



Name:			

You are a member of a cleaning crew that sweeps away assumptions. Sometimes people make assumptions when they think they know what is going on but don't have all the information. And sometimes people assume the worst! Your job is to make sure this doesn't happen. Today you are training a new member of your cleaning crew: an adult family member. Complete the assumption-cleaning training form below together.

	family member. Complete the assumption-cleaning training form below together.
•	don't stop to consider all the possibilities. Why is it not a good idea to make assumptions about olve other people?
	r new crew member should know is that assumptions are often made when emotions start to get view and complete the following ways to calm down strong emotions with your adult:
Stop—use your s	ignal. What's a stop signal you can use?
Name your feelin	ıg.
Calm down: breat	the, count, use positive self-talk.
After calming dow information?	n, you will want to get more information about the situation. What could you do to get more
	avoiding making assumptions in the following scenario. Use positive self-talk to calm down and to get more information.
You find one of yo	ur favorite dinner plates in the garbage, broken.
You think to yours	elf:
You ask a family m	nember:
This homework assign	nment was completed on

(DATE)

(ADULT SIGNATURE)

Grade 5, Unit 3Lesson 16: Solving Problems, Part 1



Name:

You have your reporter hat on again. Your sources tell you that there is cool new way to solve problems. They're simple steps—and you can learn them from a song! Could it be true? You've got to find out!

Have an adult family member read the "Step Up" lyrics below, then ask him or her the questions that follow. Your adult will see just how easy these steps can be!

Here's a great way to remember Keep it strong in your head, yeah After the storm of strong emotions Here's the way to solve the problem, yeah

I say step (step)
I just remember to step (step), oh child

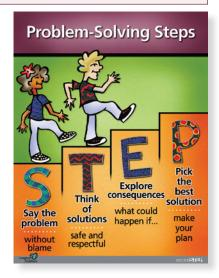
S, you say the problem out loud now

T, now think of solutions that may work and how

E, explore consequences: What would happen if...

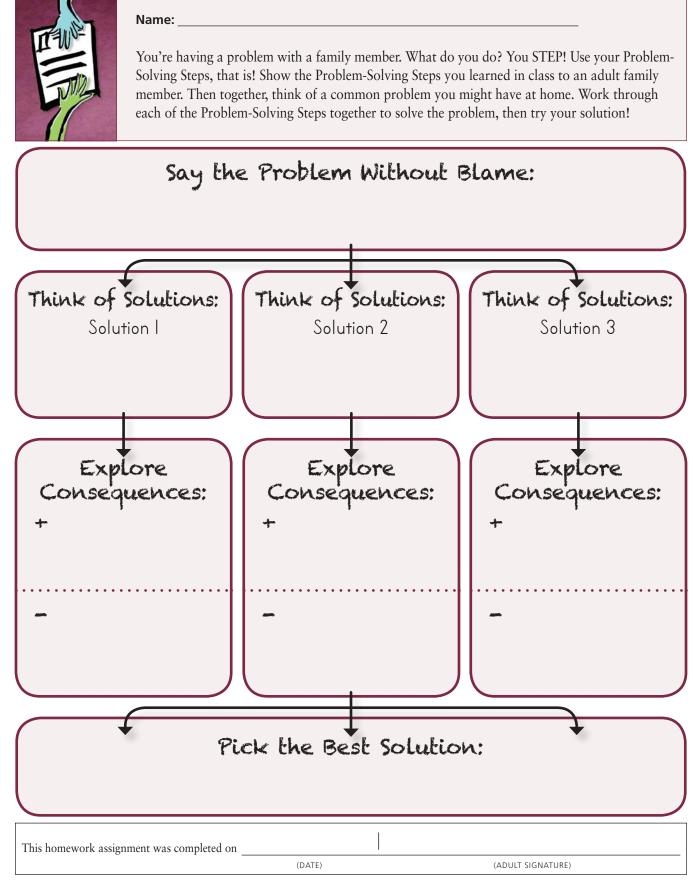
P, now pick the best solution and make your plan, yeah

What is the first step to take when you have a problem?



What are the next three steps?				
•				
T:				
E:				
P:				
What's a good way to remember these Problem-Solving Steps?				
How do you think these steps could help	you solve problems?			
This homework assignment was completed on _				
	(DATE)	(ADULT SIGNATURE)		

S:



Grade 5, Unit 3 Lesson 18: Making a Plan

Checklist for Making a Plan

It's not too complicated.

☐ The order makes sense. \Box There is enough time to do it.



Name:

Imagine you have four members in your family, and you have a problem. One adult family member cooks dinner every night and is sick and tired of it! Your adult has decided that he or she will only cook dinner three nights per week. But who is going to cook the other four nights? You and your adult come up with a solution: The rest of the family will take turns cooking dinner the remaining four nights. But hey—there are only three remaining members of your family to cook for four nights. What are you going to do? You need a plan!

With your adult, make a three-step plan for how this imaginary family will take turns cooking the remaining four nights per week. Be sure to use the Checklist for Making a Plan below.

Problem: Who is going to cook meals four nights per week?

Solution: Three family members take turns.

•	☐ It's realistic, and you're able to do it.		
Cooking Dinner Plan			
1			
2.			
3.			
This homework assignment was completed on	1		
ino nomework assignment was completed on	(ADULT CICALATURE)		

Grade 5, Unit 3 Lesson 19: Seeking Help



Name:		

"Can you help me?" Sometimes those words aren't easy to say. When you're feeling overwhelmed, frustrated, tired, or worried, or are in a situation you can't handle alone, your best solution may be to ask a trusted adult for help.

Talk with an adult family member and write about a situation where you may need to ask for help. Then practice asking your adult for help using the Assertiveness Skills listed below.

Some of things I might need to ask for help with are (check off and	d describe all that apply):
Schoolwork—describe:	
☐ Problems with a sibling, friend, or classmate—describe:	
Household chores—describe:	
Other—describe:	
Select one or more of the situations you described above. What could you say to a trusted adult to ask for help?	
	 Assertiveness Skills Face the person you're talking to. Keep your head up and shoulders back. Use a calm, firm voice.
Now practice saying the statement above to your adult. Remember to use your Assertiveness Skills!	• Use respectful words.
This homework assignment was completed on	(ADULT SIGNATURE)

Grade 5, Unit 3Lesson 20: Dealing with Gossip



Name:

"Did you hear about Nicole? I heard that Nicole likes Ramón, and she even called him last night! Can you believe it?"

Do you think Nicole would be happy if she heard this? Probably not. When information that may or may not be true, or is private, gets passed around, it's called gossip. If you pass along this private information about Nicole, you're spreading gossip. Gossiping and spreading gossip can be harmful.

With an adult family member, you're going to work on stopping gossip. Answer the questions below together to help stop the gossip before it starts.

How can gossip be hurtful or harmful? Give an example:
Have you ever been hurt by gossip? Describe.
Student:
Adult:
What are some ways gossip can be spread?
What are some good ways to deal with gossip?
What is a good way to stop gossip before it starts?
This homework assignment was completed on
(DATE) (ADJUT CICNATURE)

Grade 5, Unit 3Lesson 21: Dealing with Peer Pressure



Name:			

What happens when a friend tries to talk you into doing something that is not safe or respectful? This is called negative peer pressure.

Persuasive friends who try to talk you into doing something that you know you shouldn't do can be hard to resist. Like any other skill, resisting negative peer pressure takes practice. And that's just what you're going to do!

With an adult family member, think of some negative peer-pressure situations. Then practice using Assertiveness Skills to resist.

What is a situation(s) when I might feel pressured by my friends to do something I know I shouldn't?		
How does negative peer pressure make me feel?		
When I feel pressured to do something I don't want do, I can say:		

Now practice using the Assertiveness Skills to say this statement assertively out loud with your adult.



Assertiveness Skills

- Face the person you're talking to.
- Keep your head up and shoulders back.
- Use a calm, firm voice.
- Use respectful words.

This homework assignment was completed on		
	(DATE)	(ADULT SIGNATURE)



Directions

- 1. Cut out the cards below and place them face down in a bowl.
- **2.** In the morning, pull a card from the bowl without looking. Read the concepts/skills on the card out loud.
- **3.** Practice these concepts/skills during the day. That evening, report back to an adult family member about how well you practiced those skills.
- **4.** If you were not successful, put the card back in the bowl for another day.
- **5.** Each day, draw a new card to practice until there are no cards left in the bowl. By the end of the week, you will have practiced all the skills!

Empathy and Respect

Empathy

Feeling or understanding what someone else is feeling. Having empathy helps you respond respectfully and/or in a caring way toward others.

Respect

When you're being respectful, you're considering how others want to be treated and treating them that way.

Listening with Attention

- Focus on the person's words.
- Don't interrupt.
- Ask questions to find out more.
- Repeat what you heard to show you understand.

Assertiveness

- Face the person you're talking to.
- Keep your head up and shoulders back.
- Use a calm, firm voice.
- Use respectful words.

How to Calm Down

Stop—use your signal.

Name your feeling.

Calm down:

- Breathe
- Count
- Use positive self-talk

Problem Solving

- **S:** Say the problem without blame.
- **T:** Think of solutions.
- **E**: Explore consequences.
- **P:** Pick the best solution.

Checklist for Making a Plan

- The order makes sense.
- There is enough time to do it.
- It's not too complicated.
- It's realistic, and you're able to do it.